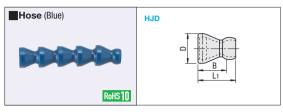
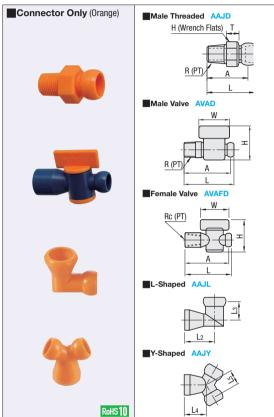
Adjustable Hoses Components / Installation Tools



Part Number		Number	Hose				Unit Price
Туре	Hose Nominal	of Links	I.D.	D	В	L ₁	1 ~ 20 pc(s).
	2		6.3	15.9	14.8	20.3	
HJD	3	5	8.5	20.2	17.6	25.2	
	4		12.7	25.1	21.1	29.8	

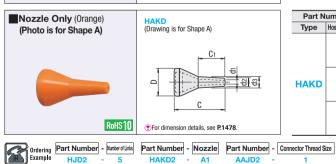


Part Number		Connector					Unit Price
Туре	Hose Nominal	Thread Size R (PT)	Α	L	Н	Т	1 ~ 20 pc(s).
	2	1 (R1/8)	23	26.3	14	7	
		2 (R1/4)					
AAJD	3	3 (R3/8)	27.3	32	19	8	
AAJD		4 (R1/2)					
		3 (R3/8)	28	38.3	18.8	7.5	
		4 (R1/2)			20.8		

Part	Part Number						Unit Price
Туре	Hose Nominal	Thread Size R (PT)	Α	L	Н	W	1 ~ 20 pc(s).
	2	2 (R1/4)	41	41	30	27	
AVAD	3	3 (R3/8)	45	45	34	25	
	4	4 (R1/2)	48.5	48.5	43	34	

Part	Part Number						Unit Price
Туре	Hose Nominal	Thread Size R (PT)	Α	L	н	W	1 ~ 20 pc(s).
AVAED	2	2 (Rc1/4)	42	45	30	27	
AVAFD	4	4 (Rc1/2)	58.2	64	63	34	

Part Number	AAJL		AAJY		Unit Price 1 ~ 20 pc(s).		
Туре	Hose Nominal	L2	Lз	L4	L ₅	AAJY	AAJL
AAJL (L-Shaped)	2	17	12	15.5	9.5		
AAJL (L-Shaped) AAJY (Y-Shaped)	4	23.5	16.5	23.5	19		



Part N	umber	Nozzle		Unit Price 1 ~ 20 pc(s).					
Type	Hose Nominal	Shape	No.	Shape A	Shape B	Shape C	Shape D	Shape M	
		A B C D	1						
	2		2				-		
			3			-	-	-	
	3		1		-	-		-	
HAKD			2		-	-	-	-	
			3		-	-	-	-	
			1			-		-	
	4		2			-	-	-	
			3			-	-	-	





HAKD2

AAJD2

Special Mounting Tool for



or Adjusta	able F	lose						
Part Nun	ber	Unit Price	ĺ					
Type	No.	Office Price	Į					
	2							
HOSAJT	3							
	4							
**Those body is fragile; handling requires careful attention. **Can be used for both installation and removal.								



