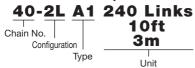
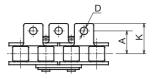
## Roller Chains with Attachments A1-type Attachments

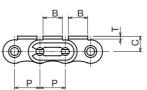


Order No. Example









Chains where attachments are attached to roller chains. Dimensions comply with JIS. Can be used as a highly accurate small conveyor type.

Chair	Attachment		Plate			Attacl	Average	Maximum			
No.	Configuration	Туре	Thickness T	D	Α	В	С	K	Tensile Strength kN (kgf)	Allowable Tension <b>kN (kgf)</b>	
40	ALL		1.5	3.6	12.7	9.5	7.9	17.4	17.2 (1,750)	2.75 ( 280)	
50	2L 3L	A1 2.0		5.2	15.9	12.7	10.3	22.3	27.9 (2,850)	4.41 ( 450)	
60	4L	AI	2.4	5.2	19.05	15.9	11.9	27.2	39.5 (4,000)	6.28 ( 640)	
80	6L		3.2	6.8	25.40	19.1	15.9	35.2	68.6 (7,000)	10.69 (1,090)	

	Chain	Attachment	Approx.	Unit								
	No.	Attached per Location Approx. Weight g	Weight kg/m	No. of Links	m	No. in Box (Quantity)	ALL ¥	2L¥	3L¥	4L¥	6L¥	A1 ¥
	40	1.4	0.61	240L		15						
	50	3.2	1.01	192L	8							
	60	5.6	1.49	160L		5						
	80	13.0	2.50	120L		4						



Chain No.

Configuration

Type

Unit and Quantity



## Same-day shipping (Unit Only)

\* Products with dimensional cutting are shipped in 3 working days.



\* There are no OL for chains with attachments.

\* Dimensional cutting products will be charged as a combination of product price with chain cutting fee included.



For continued lubrication and effective anti-corrosion, protect your chains with Kanalon. See P344

